Recovering After Emergency Appendectomy





ABHRR Agency for Healthcare Research and Quality



Recovering After Emergency Appendectomy


Patient Name
Surgeon Name
Surgery Date
After surgery, find out what procedures were done.
Ask your surgeon to write them here:

This booklet is intended to provide general information. It is not a substitute for instructions or surgeryspecific education provided by members of your healthcare team.

Brand name disclaimer: Use of manufacturer or brand names is for identification only and does not imply endorsement by the Agency for Healthcare Research and Quality or the U.S. Department of Health and Human Services.

Contents

Welcome
Emergency Appendectomy4
When Is the Appendix Removed?
Recovery in the Hospital7
Leaving the Hospital (Discharge)11
Recovery at Home
Recovery Planners and Checklists
Notes
Hospital Information and Contact Numbers
When To Call



Welcome

Surgery can be overwhelming. Everyone is different.

Your care team will create a recovery program just for you.

This booklet is based on research that helps everyone recover better and faster after surgery. For example, walking and moving soon after surgery is important. So, if you had surgery before, some information may be new or different.

This booklet will help you:

- Plan for recovery in the hospital
- Plan for recovery at home

Near the end of the booklet there are planners and checklists to help you and your family.

Read this booklet as soon as you can.



 Write down any questions to ask your surgical team when you see them. Or call with any questions.

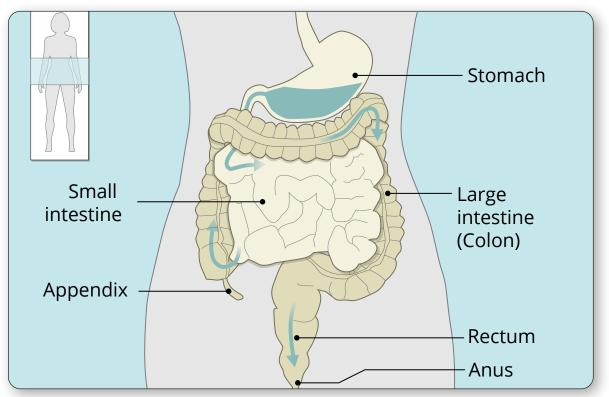
We want you, your family, and friends to understand what to expect so everyone can help you recover.

Signed, Your Surgery Team

Emergency Appendectomy

When surgery needs to happen suddenly, it's stressful. And while you couldn't plan for it, knowing what to expect and what to do at home will help you ask better questions and give you a sense of control. To understand what happened, let's take a look at the diagram below of the belly area.

Your Body



Food is broken down in your **stomach**. From there, it moves into your **small intestine**, where nutrients are absorbed. Next, it moves into your **colon (large intestine)**. The colon absorbs water, and the leftover waste becomes feces (poop).

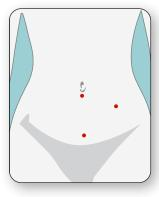
At the beginning of the colon is a little finger-shaped pouch called the **appendix** [uh-PEN-diks]. It's not clear what the appendix does. It may store good bacteria. But removing it doesn't seem to cause problems.

At the end of the colon is the **rectum** [REK-tuhm]. The rectum pushes feces (poop) out through an opening called the **anus** [AY-nuhs].

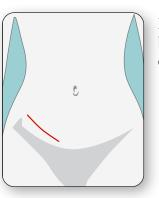
When Is the Appendix Removed?

The appendix can become infected. This is called: **appendicitis** [uh-PEN-duh-SAHY-tis]. People often have pain near their belly button, feel sick to their stomach, and throw up, and they may have diarrhea or constipation (when it's difficult or painful to poop).

This is a medical emergency because the appendix can burst. This can lead to serious infections in the belly (called: **peritonitis** [PERR-I-TUH-NY-TIS]) or an infection in the blood (called: sepsis). So, surgery is done to try and remove the appendix before it bursts.



A few small openings are made in the belly.



If the appendix bursts, one large opening is made.



Timing of Surgery

Once the decision is made to do emergency surgery, it's done as soon as possible. Surgery may be done later that day or the next day. Before surgery, you probably will get medications to help prevent infections.

Surgery may take many hours. So, family and friends may need to wait a while until the surgeon can talk with them.

It's a lot to take in. And things may happen very fast. Your doctor can tell you how serious this is and what the risks are. With any surgery, there's a risk of death during or after a procedure. This risk is often higher with emergency surgery. So, talk with your doctor to understand your risks.



Your Wishes

Most of the time, surgery goes fine. But everyone should make sure their doctor and family know their wishes. If a decision needs to be made about your care during surgery or if you cannot speak for yourself after surgery, your team needs to know who speaks for you.

Since this is emergency surgery, make sure your doctor knows who in your family knows your wishes and can speak for you if you cannot speak for yourself during or after surgery. This person is called your healthcare power of attorney or healthcare proxy.

Make sure this person knows what treatments (like cardiopulmonary resuscitation, otherwise known as CPR, an emergency lifesaving procedure performed when the heart stops beating) you would or would NOT want if there was a serious problem.

It's best to create an advance directive (living will) to document what you would or would not like done to keep you alive. It's a good idea for everyone to have this and to talk with their family about it. You can change it anytime.



- If you have an advance directive, bring a copy to the hospital.
- If you don't have one, we may be able to help you create this before surgery.

Find a sample advance directive form for your state on the internet here: http://bit.ly/StateForm



Recovery in the Hospital

Recovery is different for everyone. It depends on what happened during surgery and on your health before surgery.

- You'll still have a small **intravenous** [in-truh-VEE-nuhs] tube (IV) in your arm for fluids.
- Don't worry if you don't feel like eating. Your doctor will keep an eye on this. And there are ways to give you nutrition if needed.

You'll get a small plastic tube (shown at right) to help you practice taking deep breaths in. This helps prevent serious lung infections, like **pneumonia** [noo-MOHN-yuh].





Moving Helps You Recover

While it may seem hard, moving is one of the best things you can do to recover. It helps prevent serious problems like blood clots and pneumonia.



A nurse or assistant will help you do things like get out of bed, sit in a chair for meals, and get up and walk. If your blood pressure is low, we may have you wait so you don't faint or fall.



Call, Don't Fall!

Do NOT get up on your own the first time!

You may be lightheaded and could fall.

Press the call button. And a nurse will help you get up.





Only close friends or family should visit during your recovery. You'll still be tired and need rest.

Computers, tablets, and cellphones are allowed. Have a family member or friend bring yours if desired, since there is Wi-Fi (internet access) in the hospital.

Possible Confusion After Surgery (Delirium)

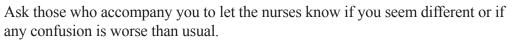


Sometimes people are confused after surgery. This is called **delirium** [dih-LEERe-uhm]. It's more common in older people.

With delirium, people:

- May not know who or where they are
- May not remember recent events
- May have trouble understanding others
- May be hard to understand
- May not recognize friends and family


Family and friends can help recognize delirium.



To help prevent or treat delirium:

- Have a family member or friend bring any glasses or hearing aids you may have.
- Ask a family member or friend to stay overnight when confusion can be worse.
- Have a family member or friend turn the TV off, especially at night so you can sleep.
- Have a family member or friend share photos or familiar objects to help with your memory.





Pain Relief After Surgery

This is major surgery, and most people have pain after surgery. To guide your pain relief, we'll ask you about your pain regularly. You'll still have some pain, but we want to make sure your pain isn't too bad. You should be able to take deep breaths, cough, move, and walk without a lot of pain.



To help manage your pain:

- Let us know if you already take any pain medications.
- If a small tube was placed in your back to deliver medication (called an epidural [EP-i-DOOR-uhl]), you may get pain medication through it.
- You may get a pain patch to help with pain by the surgical area.
- You may get medications like acetaminophen (Tylenol[®]) or ibuprofen (Advil[®]).
- Opioid [OH-pee-oid] pain medications are only used if needed.

Why avoid opioid pain medications?

Opioids are strong pain medications like morphine, oxycodone (Oxycontin[®] or Percocet[®]), Vicodin[®], Norco[®], Dilaudid[®], and many others. **Only take opioids if you need them because**:

- They can be addictive
- They can make people feel sick to their stomach
- They can make it hard or painful to have a bowel movement or poop (constipation)

Problems like constipation can be painful and serious. So, we'll use other pain medications when possible.



Let us know if you or anyone in your family has an addiction to drugs, including prescription medications or alcohol. This information helps us create the best pain management plan for you.

IMPORTANT

We want to manage your pain and help prevent the problems some pain medications cause. Please tell us if you have any concerns about pain medications or pain control.



Focus on things you enjoy. Listen to music, watch a movie, read a good book, or talk to a friend on the phone. This can help take your mind off any pain you still have.

Prescriptions for medication can often be filled while you are in the hospital. Ask if you can do this.

You May Need To Stay in the Hospital Longer

You may need to stay in the hospital if you feel sick to your stomach or you're throwing up.

You'll get medication for this. If you still feel sick, eat and drink small amounts throughout the day. As long as you can drink and stay hydrated, feeling sick will probably go away. If you keep throwing up, we'll stop your food and drink for a while until it's under control.

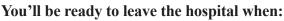


Eat small meals and drink water. At first, avoid fatty foods. Then slowly start to eat them again. If your body doesn't return to normal, let your doctor know.

You may need to stay in the hospital if your surgical wound or the area inside your belly get infected.

You'll get medications to help prevent infections. Sometimes people still get an infection in the days after surgery. Most of the time, an infection is easy to treat. But sometimes more surgery may be needed to treat it.

Leaving the Hospital (Discharge)





- You can get around on your own
- Your pain is well controlled with pills
- You can eat and drink
- You don't burp a lot or feel sick to your stomach
- You can pass gas: this is normal and expected
- You can care for any wounds or drains
- Your team thinks you're ready

To help you at home, you'll get:

- Directions for medications and wound care
- Prescriptions for medications
- An appointment to see your surgeon or doctor in 1 to 2 weeks

Arrange for someone to take you home. If that's not possible, let your healthcare team know so they can help you get home safely.

Before you leave, ask how your surgery may affect:

- Hobbies and activities
- Driving
- Return to work or school
- Your sex life
- Nursing home, rehab, or home care
- Caring for your surgical wound
- Showering
- Urinating
- Exercising, walking, and lifting
- Eating and drinking
- Your mood



Issues you may want to ask about include:

Hobbies and Activities

You can get back to most activities soon after surgery. Do things you enjoy. It's good for your mood and well-being.

If you feel tired and worn out at first:

- Take afternoon naps.
- Set small goals. Try to do a little more each day.

When Can I Drive Again?

Do NOT drive until your surgeon says it's OK.

Ask when you can drive again. Pain pills (like opioids) slow down your reaction time.

For your safety and the safety of others, driving while taking opioids is NOT recommended and is illegal in some states.

When Can I Go Back to Work or School?

Talk with your doctor. It depends on what kind of work you do and what was done during surgery. It may be a few days or many weeks. Also let your doctor know if your job involves a lot of physical work, like lifting.

- Ask your doctor and your employer if there are any rules about when you can return to work.
- If you need a return-to-work form or short-term disability papers, we can help you fill these out before you go home.



When Is It OK To Have Sex?

Ask your surgeon when it's OK to have sex or any questions you have about sexual function after surgery.

It's often fine to have sex once your pain goes away. It depends on what kind of surgery you have and any other conditions. It's important to get your questions answered.

Nursing Home, Rehab, or Home Care



We'll talk with you to figure out if a nurse should visit you at home, or if you need help getting your strength back at a nursing home.

If your insurance approves home care, people with medical training will visit you at home to help with things like wound care. Bandages may need to be changed two times a day. So, even with home care, you or a family member may need to change some bandages.

If you need to go to a nursing home while you recover, we'll help find one that's right for you and is covered by your insurance. Sometimes people need to wait for an open bed or for insurance to approve it.

Find out if you should get anything like:

- A shower stool, so you can sit down in the shower.
- A seat for your toilet to raise the height. This can make it easier to sit and get back up.
- A special large band or "binder" to wear around your belly. This can be helpful if an opening was made in the belly during surgery.

Recovery at Home



If you start to run low on any medications, call your surgeon's office a few days before you run out.

Caring for Your Surgical Wound

It varies, but for the first few weeks, the scar may feel hard. It can be uncomfortable. Sometimes it takes months for the scar to "soften."

The skin on one side of the scar may feel numb. This is normal and may not go away.

To keep the area closed, there may be small strips of medical tape (Steri-Strips[™]) (shown at right) or surgical glue.

Do NOT pick at the surgical tape or glue. Over time, these will come off on their own.

5	11	
	T	
		V
-		

If you have surgical staples, these will be removed at your follow-up appointment.

If there was an infection in your belly, the skin may

be left open and packed with gauze. This may sound strange, but it helps the wound heal from the inside out. We'll show you how to care for it.

Let us know if there's any fluid or pus coming from the area.





Showering

Find out when it's OK to shower. Until then, you may need to take sponge baths for a while. **Once your doctor says it's OK to shower:**

- Gently wash the wound with soap and water.
- Pat the surgical scar area dry with a clean towel.

Do NOT sit in water (like a bathtub or hot tub). And do NOT go into a pool, lake, or the ocean until your doctor says it's OK.



Urinating

After surgery, sometimes people feel like they still have to urinate (pee) even after going to the bathroom. This usually goes away in a few days. If it doesn't go away or if you have any pain or burning when you urinate, please call your doctor. Pain or burning can be signs of infection.



Exercise, Walking, and Lifting

Get exercise a few times a day. Walking is good. Exercise a little more each day over the next 4 weeks until you're back to your normal level of activity.

- Ask if you can go up and down stairs.
- **Do NOT lift anything heavy that would cause you to strain.**
- Do NOT play sports where you could get hit or knocked down (like football, basketball, soccer, baseball, or martial arts [like karate]).



Ask your surgeon when it may be safe for you to lift things or play any sports.

If you have pain, slow down!

Pain is your body's way of telling you it's not ready to do something.



Eating and Drinking

Your body will heal better if you get good nutrition and protein (like cottage cheese, eggs, fish, chicken, etc.).

Find out if you can talk to a nutritionist who can help put together a plan that makes sense for you.

In the weeks after surgery:

- Avoid soda and fizzy drinks. These can cause gas.
- You may feel like you want to eat, but you may get full easily.
- You may not feel like eating because food doesn't taste or smell right to you.

Trouble eating should go away. But if it does not:

- Eat a lot of small meals throughout the day.
- Have protein drinks and high-protein foods you've eaten in the past, like cottage cheese and peanut butter.



Possible Weight Loss

Sometimes people lose 10 to 15 pounds in the weeks after surgery. You should stop losing weight 4 or 5 weeks after surgery. If you don't, let your doctor know.

Eating After You Heal

Find out if you can eat the same foods you have been eating, or if there's anything you should avoid. If eating certain foods causes any pain or problems, let your doctor know.

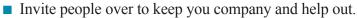
Your Mood



Keep in mind, you just had surgery you didn't expect. You may feel grateful that you were treated quickly, but it can also be an upsetting experience.

It may take a while before you feel like yourself again. You may feel sad or upset. And you may feel alone after your time in the hospital. These feelings usually go away as you heal.

- Counselors and chaplains are available to talk while you're in the hospital.
- Call friends and family to talk.



If you feel very sad, overwhelmed, or helpless after surgery, please call your doctor.

It's important for us to know so we can make sure you feel better and recover well.

Recovery Planners and Checklists

Planners

Recovery Planner

Checklists for Recovery

- After Surgery
- Before You Go Home
- At Home
- Notes

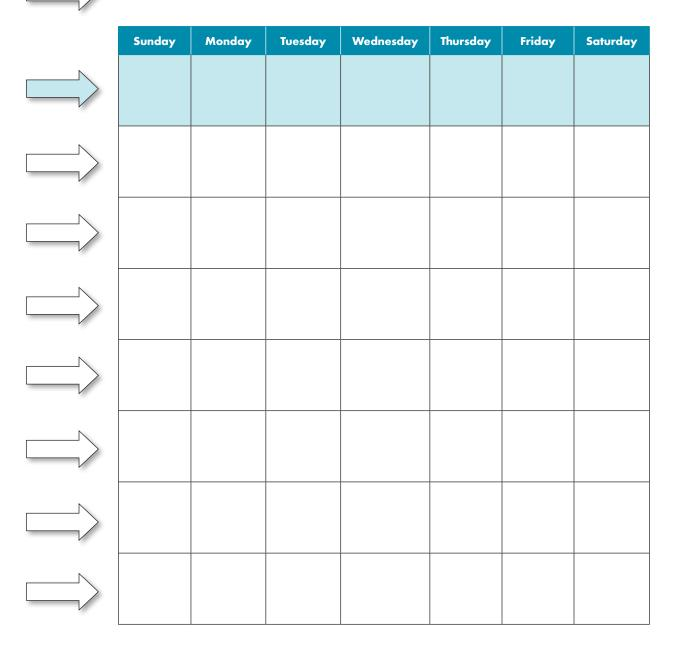
My Recovery Planner


Use this calendar grid to write down important dates.



In the top row, add your surgery date on the appropriate day of the week. Then mark what day you expect to go home from the hospital.

Add any follow-up appointments to the calendar.





Checklist for After Surgery

You'll get pain medication. You will have some pain, but talk to your nurses if:

- You're worried about taking pain medication
- You still have too much pain
- □ We'll help you get up and walk. Do NOT get up on your own the first time.
- \Box You may start physical therapy the day of surgery.
- □ To help prevent blood clots, regularly point and flex your feet and squeeze the muscles in your legs.
- □ To help prevent lung infections, you'll get a device to help you take deep breaths in. Ask how often to do this. It's very important to do this every hour or so.
- □ If you need help getting your strength back at a rehab facility, a social worker will help with this.

Before you go home, make sure you have:


- □ Prescriptions for any new medications. You can get these filled at the hospital. Ask a nurse.
- \Box Directions for how and when to take any medications.
- \Box Directions about taking showers.
- \Box Any home health care scheduled.
- \Box An appointment to see your surgeon in about 1 month.
- \Box Find out when to remove your bandage.
- \square Make sure you know when to call.

At Home

- \square Walk and do your physical therapy exercises.
- □ Do NOT smoke, vape, or chew tobacco for at least 4 weeks.
- □ Do NOT drink alcohol while you still take any pain medication.
- □ Do NOT sit for long periods of time.

Notes

Write down any questions you have for your care team.



Hospital Information and Contact Numbers

Write down hospital information about instructions, hours, phone numbers, etc., here.

Parking and Check-In

Visiting Hours Write down visiting information here.

Writed down parking information here.

Contact Numbers

Write down important numbers for the patient here (e.g., physician's office, main hospital number, operating room).



When To Call

If you are worried or have a question, please call. Also let us know if any medications make you feel bad or cause any side effects. If we know, we can help.

Call RIGHT AWAY:

- If you have a fever of **101.5 degrees F or higher**
- If your wound is red
- If your pain is **WORSE**
- If your pain medication doesn't control your pain enough
- If you have very bad pain in your belly (abdomen) that lasts for more than 1 or 2 hours
- If pus or fluid is coming from your wound
- If it burns when you urinate (pee)
- If you get diarrhea
- If you feel sick to your stomach or you are throwing up

Call as soon as you think something is wrong. Don't wait!



Call 911 or go to the Emergency Room:

- If you have chest pain
- If you become short of breath or have trouble breathing
- If you have any other severe problems

Have the emergency team call us when you are stable.



You can print or tear this sheet out and put it on your refrigerator.



AHRQ Pub. No. 23-0052-6 Updated November 2023 www.ahrq.gov