

Welcome to Module 8 of the SPPC-II Teamwork Toolkit. In this module we will discuss aspects related to the evaluation of the program.

Overview
<ul> <li>□ Background information for the SPPC-II/Demonstration Project</li> <li>□ Key program evaluation concepts</li> <li>□ SPPC-II/Demonstration Project evaluation approach</li> </ul>
Hospital AIM Team Leads SPPC-II

We will start by looking at some national maternal health outcome data that demonstrate the need for the SPPC-II Program, then briefly review key program evaluation concepts, and then last we will discuss the proposed evaluation approach for the SPPC-II Demonstration Project.

# Background Information for the SPPC-II/Demonstration Project



# **SCRIPT**

Now that we have built some background in program evaluation, let's discuss some of the relevant background data that justify the need for our program and its evaluation.

# As a Reminder...

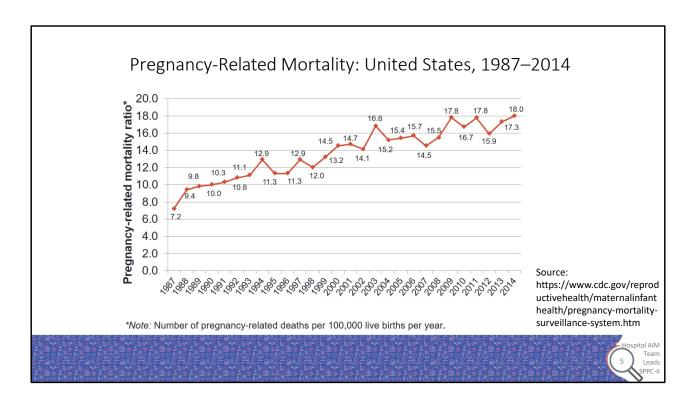
- ☐ The Safety Program in Perinatal Care version II (SPPC-II) aims to integrate teamwork and provider communication tools and strategies with the AIM patient safety bundles for hemorrhage and severe hypertension
- ☐ Funded by AHRQ and implemented by a team of clinicians and scientists at the Johns Hopkins University in close collaboration with the national AIM program
  - SPPC-II Demonstration Project in Oklahoma & Texas



# **SCRIPT**

First, as a reminder:

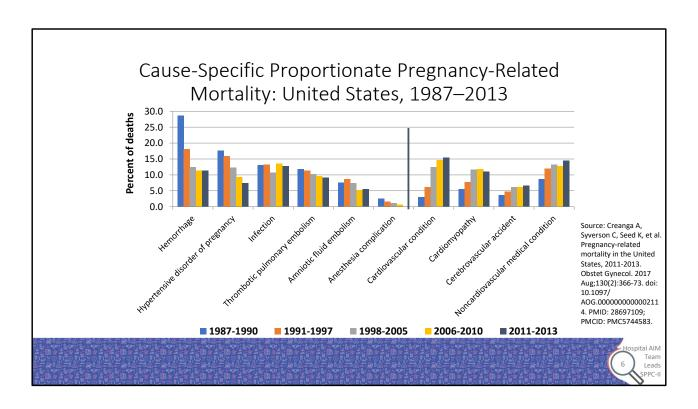
- The **Safety Program in Perinatal Care version II or SPPC**-II aims to integrate teamwork and provider communication aspects with the AIM patient safety bundles for hemorrhage and severe hypertension.
- The SPPC-II program is funded by AHRQ and implemented by Johns Hopkins
   University in close collaboration with the AIM program. The Demonstration Project
   will implement obstetric provider trainings using the SPPC-II toolkit in birthing
   hospitals throughout Oklahoma and Texas.



You may ask, why are AIM and SPPC programs needed?

The most recent pregnancy-related mortality data from the Centers for Disease Control and Prevention's pregnancy-related mortality surveillance are shown on this slide.

As you see, mortality has been increasing over time, and in 2014, there were 18 pregnancy-related deaths per 100,000 live births in the United States.



The most common causes of maternal mortality in the United States are shown here for the period between 1987 and 2013.

Over time, the contribution of traditional causes of maternal mortality represented by hemorrhage, hypertensive disorders of pregnancy, infection has been declining, while that of chronic medical conditions, especially cardiovascular conditions, separated here by the orange line, has been rising. However, it has been shown that preventable deaths are those contributed by conditions like hemorrhage and severe hypertension, and this why the AIM program has developed patient safety bundles for these specific conditions.

# Growing Interest in Severe Maternal Morbidity (SMM) Calls by professional organizations to review SMM to better understand adverse maternal events to implement clinical audits and improve quality of care to increase awareness/knowledge of SMM recognition and management Development and validation of SMM measures Increase in SMM rates over the last decade due to delays in childbearing and more women entering pregnancy with burden of chronic conditions medical advances that allow for successful high-risk pregnancies changes in clinical practice

# **SCRIPT**

There is growing interest in measuring and addressing severe maternal morbidity—or SMM—the key impact measure for AIM and most quality improvement initiatives in the US.

Interest in SMM has been driven by:

- Calls by professional organizations to review SMM
  - to better understand adverse maternal events
  - to implement clinical audits and improve quality of care
  - to increase awareness/knowledge of SMM recognition and management
- The development and validation of SMM measures so that we know what we are interested in and how to follow it
- The increase in SMM rates over the last decade due to
  - delays in childbearing and more women entering pregnancy with burden of chronic conditions
  - medical advances that allow sick(er) women to become pregnant and carry a pregnancy to term
  - changes in clinical practice

# How Do We Account for SMM?

# ☐ CDC measure

- original list of 25 SMM indicators based on ICD-9 codes was published in 2012
- updated list of 21 indicators (as of 2023) and corresponding ICD-10 codes used to identify delivery hospitalizations with SMM available on CDC website

For more information on SMM, go to https://www.cdc.gov/reproductivehealth/maternalinfanthealth/severematernalmorbidity.html



# **SCRIPT**

Now, how do we account for severe maternal morbidity in the United States?

Most commonly used is the measure developed by CDC using ICD codes

- an original list of 25 SMM indicators based on ICD-9 codes was published in 2012, and
- an updated list of 21 indicators (as of 2023) and corresponding ICD-10 codes used to identify delivery hospitalizations with SMM available on CDC website

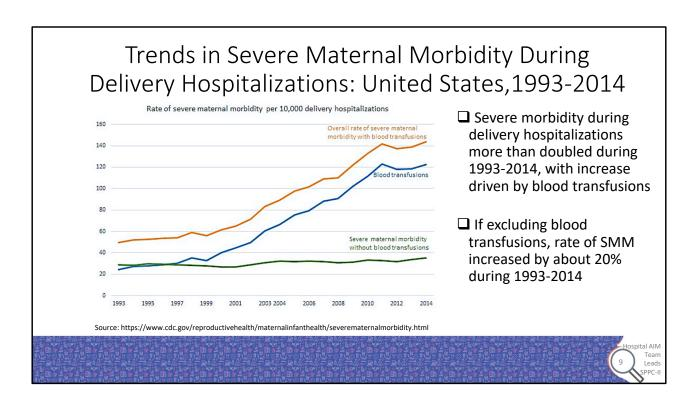
The CDC measure is further described on the CDC website. A link is also present on the AIM website for easy reference.

## Links:

https://www.cdc.gov/reproductivehealth/maternalinfanthealth/smm/severemorbidity-ICD.htm

https://www.cdc.gov/reproductivehealth/maternalinfanthealth/severematernalmorbidity.html

https://saferbirth.org/wp-content/uploads/AIMData SMMGuide 5CR 042922.pdf



Here, we see the most recent national trends in SMM from the CDC.

- Severe morbidity during delivery hospitalizations more than doubled during 1993-2014, with the increase being driven mostly by blood transfusions.
- If we exclude blood transfusions, the rate of SMM increased by about 20 percent during the same time period 1993-2014

Overall, this shows the important contribution of obstetric hemorrhage to SMM in the United States.

Key Program Evaluation Concepts

# What Is Program Evaluation? Using evidence to Determine how well a program is being implemented Indicate whether it is achieving results Guide decision making (i.e., should it be modified, cut, continued, or expanded) Using evidence to Indicate whether it is achieving results Indicate whether it is achieved by the indicate whether it is achieved by the

# **SCRIPT**

So, to start, what is program evaluation?

(PAUSE TO ALLOW PARTICIPANTS TO RAISE THEIR HANDS AND ANSWER THIS QUESTIONS. AFTER TWO OR THREE PEOPLE RESPOND, GUIDE THEM BACK TO THE PRESENTATION AND SHARE THE FOLLOWING INFORMATION.)

Program evaluation is the process of using evidence to:

- Determine how well a program is being implemented
- Indicate whether it is achieving results
- Help guide decision-making about programs for example, should it be modified, cut, continued, or expanded.

# Considerations for Designing Evaluations Utility: Who needs the evaluation results? Will the evaluation provide relevant information in a timely manner? Feasibility: Are the planned evaluation activities realistic given the time, resources, and expertise available?

☐ **Propriety**: Does the evaluation protect the rights of individuals and protect the welfare of those involved?

☐ Accuracy: Will the evaluation produce findings that are valid and reliable given the needs of those who will use the results?



# **SCRIPT**

Now, what are some key considerations for designing evaluations?

You should keep in mind the following:

- Utility: Who needs the evaluation results? Will the evaluation provide relevant information in a timely manner?
- Feasibility: Are the planned evaluation activities realistic given the time, resources, and expertise available?
- Propriety: Does the evaluation protect the rights of individuals and protect the welfare of those involved?
- Accuracy: Will the evaluation produce findings that are valid and reliable given the needs of those who will use the results?

# All Evaluations Need an Impact Model

A [framework, schema, diagram, set of tables]

- **→ That describes the** [steps, milestones, intermediate achievements]
  - ⇒ And the [assumptions, intended processes, pathways]
    - ⇒ Between program [startup, inputs]
      - **⇒And expected** [impact, changes]



## **SCRIPT**

As discussed when we identified the steps to designing an evaluation, all evaluations need an impact model to guide their development.

Impact models begin with:

- A framework, schema, diagram or set of tables, which
- Describe the steps, milestones, or intermediate achievements of the evaluation
- And the assumptions, intended processes and pathways
- Between the program start-up and inputs
- And the expected impact or changes in our case, impact or changes in maternal health status

# Why Are Impact Models Important for Program Evaluation?

			То	clarify	/ ex	pectation	s of pro	gram p	lanners/	develo	pers
--	--	--	----	---------	------	-----------	----------	--------	----------	--------	------

- ☐ To define the evaluation questions & measurements
- ☐ To guide analysis and attribution of results
- ☐ To track changes in assumptions as they evolve in response to evaluation findings
- ☐ To stay honest about what was expected



# **SCRIPT**

Impact models are important for program evaluation for multiple reasons.

# They can help:

- To clarify expectations of program planners/developers
- To define the evaluation questions and measurements
- To guide analysis and attribution of results
- To track changes in assumptions as they evolve in response to evaluation findings
- To stay honest about what was expected

# SPPC-II/Demonstration Project Evaluation Approach



# **SCRIPT**

Now, moving into the final section of this presentation, let's shift our focus to the proposed SPPC-II Program Evaluation approach.

# Evaluation Plan for SPPC-II/Demonstration Project

- ☐ Implementation evaluation to understand the extent to which the program is delivered as intended
- ☐ Impact evaluation to ascertain the impact of the program on
  - provider teamwork and communication
  - safety culture
  - maternal outcomes
- ☐ We will employ a mixed-methods approach consisting of
  - surveys (i.e., quantitative)
  - interviews (i.e., qualitative)

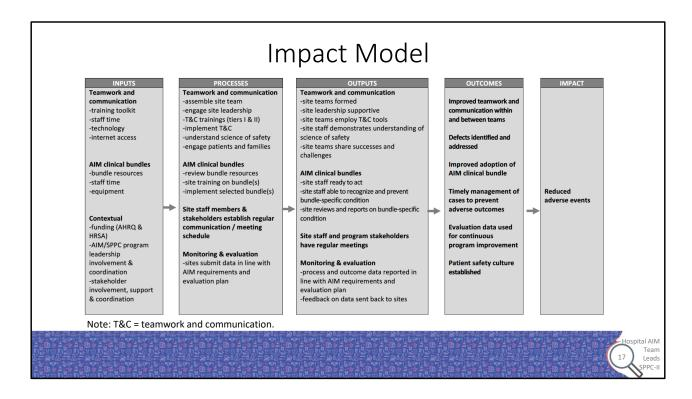


## **SCRIPT**

The evaluation plan for SPPC II Demonstration Project includes—

- 1. an implementation evaluation to understand the extent to which the program is delivered as intended, and
- 2. an impact evaluation to ascertain the impact of the program on provider teamwork and communication, unit safety culture, and maternal outcomes.

To do this, we will employ a mixed-methods (quantitative and qualitative) approach consisting of surveys as well as qualitative interviews and focus group discussions.



Here, we have the impact model for the SPPC II evaluation showing all inputs, processes, outputs, outcomes, and impact.

You can see in the far left column, the **inputs** include the:

- SPPC II training toolkit, staff time, and use of technology
- the AIM clinical bundle with its resources, staff time, and equipment, and
- contextual factors, such as project funding, leadership and stakeholder involvement

Moving to the next column showing **processes**, we find corresponding activities such as:

- the process of assembling a site team, engaging site leadership, conducting the teamwork and communication trainings
- in relation to the AIM clinical bundles, we have activities such as reviewing the bundle resources and implementing selected bundles
- establishing a regular meeting schedule and sites' submitting data for monitoring and evaluation

The middle column of **outputs** shows us that, for example,

- site teams should be formed, site leadership should be supportive, site staff should be using the teamwork and communication tools and strategies they were trained to use
- staff should be ready to act and recognize bundle-specific conditions
- regularly scheduled meetings should be conducted by staff and program stakeholders, and
- feedback should be provided on data sent by sites

Next, in the **outcomes** column, expected positive outcomes are shown – for example:

- improved provider teamwork and communications
- · more defects being identified and addressed, and
- patient safety culture becoming better established and improving over time

Collectively, these will lead lead to **reductions in adverse events** – as shown in the impact column.

# **Evaluation Data Collection**

- ☐ Baseline assessment survey at baseline
  - o survey with AIM team leads in all sites
- ☐ Implementation surveys at baseline and 6, 18, and 30 months after implementation
  - o surveys with randomly selected staff in all sites
- ☐ Qualitative interviews 3-4 months after start of implementation
  - o in-depth interviews with AIM team leads



## **SCRIPT**

Data collection processes for the SPPC-II program evaluation will include:

- Baseline assessment surveys at baseline with AIM team leaders in all sites
- Implementation surveys at baseline, 6 months, 18 months and 30 months after implementation, which will be completed by randomly selected staff from in all sites
- Qualitative interviews with AIM team leads 3-4 months after the start of project implementation to assess whether the project needs to be modified in any way.

# Current Data Reporting to AIM

- ☐ Each AIM state or hospital system works on one or two bundles at a time, and focuses on corresponding structure, process, and outcome metrics
- ☐ Several outcome measures (e.g., SMM) are considered key and included in all bundles
  - no patient level data collected by AIM
  - only numerators/denominators for hospital and state rates are shared with AIM
- ☐ Maternal deaths are rare events, and thus maternal mortality is not reported at the hospital level



### **SCRIPT**

We will use the information collected regularly by the AIM program for the evaluation.

- Each State or hospital system participant works on one or two bundles at a time, and focuses on corresponding structure, process and outcome metrics as we will show on the next slide
- Several measures (such as SMM) are considered key and included in all bundles –
  of note, no patient level data are collected and only Numerators/Denominators for
  hospital and state rates are shared with AIM
- Maternal deaths are rare events, and thus maternal mortality is not reported at the hospital level – AIM depends on State health departments, maternal mortality review committees, and the National Center for Health Statistics to provide data on maternal deaths

# AIM Data Measures Overview

Key Measure Examples	Data Source & Frequency of Data Collection
<ul><li>Structure measures</li><li>Existence of debriefs process</li><li>Performance of multidisciplinary case reviews</li></ul>	Hospital-generated data Reported at time of AIM enrollment
<ul><li>Process measures</li><li>Number of unit drills</li><li>% providers trained on AIM bundle topic</li></ul>	Hospital-generated data Reported quarterly
<ul> <li>Outcome measure</li> <li>SMM (overall and bundle-specific, i.e., women with hemorrhage or preeclampsia)</li> </ul>	Hospital discharge data Reported quarterly



# **SCRIPT**

This slides provide a couple of key examples of the data metrics collected by AIM. Key structure measures include:

- existence of a debriefs process, and
- performance of multidisciplinary case reviews

These data are generated by the hospitals and reported only once at the time of enrollment in AIM.

Key process measures include:

- the number of unit drills, and
- The percent of providers trained on AIM bundle topic

These data are also available generated by hospitals and collected quarterly.

The SMM metric, overall and bundle-specific, for example SMM among women with hemorrhage or SMM women with pre-eclampsia is made available from the State hospital discharge data on a quarterly basis.

# Teamwork and Communications Measures

- ☐ Some already required by AIM (see previous slide)
- ☐ Others collected through implementation surveys and covering three domains:
  - **LEARNING**: assess knowledge, attitudes, and behaviors
  - TRANSFER: assess application of learned competencies
  - **RESULTS:** assess organizational learning and safety culture



# **SCRIPT**

Some of the teamwork and communication measures are required for reporting by AIM, such as the examples provided on the previous slide, and some will be collected through our implementation surveys.

We will aim to capture indicators in three specific domains, including:

- LEARNING domain to assess provider knowledge, attitudes, and behaviors
- TRANSFER domain to assess application of learned competencies
- RESULTS domain to assess organizational learning and safety culture

# Key Considerations for the Analysis Plan

- ☐ Absolute and relative changes in process and outcome measures at four time points (baseline and 6, 18, and 30 months after implementation)
- ☐ Qualitative data coded and thematically analyzed to study organizational elements of successful program implementation
- ☐ Reports and publications will be generated to disseminate the lessons learned



# **SCRIPT**

And finally, we want to share some key consideration for the analysis plan.

- We will be looking at absolute and relative changes in process and outcome measures over time. These will be measured at four separate time points, specifically at baseline and 6, 18, and 30 months after implementation
- All qualitative data will be de-identified, coded, pooled, and thematically analyzed to study overall organizational elements of successful program implementation
- Reports and publications will be generated to disseminate the lessons learned



This concludes the presentation for the Evaluation Module. Thank you for your attention and participation!

# Acknowledgments

 This project is funded and implemented by the Agency for Healthcare Research and Quality and the Johns Hopkins University Contract Number HHSP233201500020I in collaboration with the Health Resources and Services Administration and the Alliance for Innovation on Maternal Health.

